



MATERIALS SUBSTRATES

NEYCO has a complete range of substrates for a wide variety of applications, including Semiconductor, Biotechnology, Nanotechnology, and MEMS. NEYCO is your one stop source for advanced materials for both R&D laboratory use and industry production.



STANDARD SINGLE CRYSTAL SUBSTRATE PARAMETERS

Substrates and wafers are manufactured by a technology, which is specially adapted to the respective material. Additionally we produce substrates and wafers customer-specific in all possible orientations, sizes and geometries and with smaller tolerance.

Orientations	(100), (111), (110) for cubic crystals (110), (001) for tetragonal crystals (0001), (1-102), (11-20), (10-10) for hexagonal crystals (110), (001) for orthorhombic crystals other orientations on request Standard: edges are oriented		
Tolerance of orientation	Maximum 30' ; typical < 20' higher precision on request		
Standard sizes	10x10 mm, 10x5 mm, 12.7x12.7 mm, 15x15 mm, 20x20 mm, 25x25 mm, ø 1", ø 2", ø 3" other sizes on request		
Tolerance of sizes	+0/-0.05 mm		
Thickness	0.5 mm, 1.0 mm (standard) other thicknesses down to 0.1 mm on request		
Tolerance of thickness	+0.05/-0.05 mm		
Polish	One side, two sides optical polish of lateral sides (cylinders) on request		
Surface quality	Scratchfree at magnification of 50		
Roughness: (at λ _{Cutoff} = 0.08 mm)	Ra: typ. 0.5 nm Rq: typ. 1 .0 nm Rt: typ. 2.0 nm		
Parallelity	Typ. better than 10'		
Flatness	Max. 1 µm/10 mm (test region 98% of the wafer area)		

Micro-roughness measured with Kugler Interferometermicroscope (lateral resolution: $0.64 \mu m$, vertical resolution (theoretically): 0.01 nm).

Silicon Wafers


MATERIALS CHARACTERISTICS

Silicon wafers are cut from silicon single crystal using internal diameter diamond discs. Silicon wafers are lapped of both sides with abrasive mixture. After cutting or lapping the wafers are washed in ultrasonic washers or undergo active washing. The wafers' edges are mechanically rounded. Silicon wafers are etched in acid mixture or alkaline. Wafers surface is alkaline or acid etched according to the customer's request. Active sides of the wafers (for single side polished wafers) or both sides (for two sides polished wafers) are chemo-mechanically polished.

The mentioned parameters are dealing with our standard production. On the customer's request we are ready to discuss orders for wafers with some other parameters, for instance:

 Low radial resistivity variation (RRV) combined with the uniform distribution of dopants in the crystal (this parameter depends on shape of phase boundary and the





phenomena in the boundary layer during monocrystalization process).

- Perfect crystallographic structure of material (free from swirls, with dislocations density lower than recommended by SEMI standard - 500/cm²).
- Low oxygen concentration (0, < 30 ppm).
- Tolerance of orientation better than 0.10°.
- Very good polished surface (one or both sides polished depending on technology and the type of products).



STANDARD SPECIFICATIONS

		CRYSTAL GRO	WTH				
Growth method	Czochralski (CZ)						
Orientation	Floating zone (FZ) <100>, <111>, <110>						
Diameters	1" to 300 mm						
Didirection	CRYSTALLOGRAPHIC PROPERTIES						
Crystal structure	Cubic a = 0.543 nm						
-	P-type: Boron						
Dopant available		N-t	ype: Phosphorus,		enic		
	PHYSICAL PROPERTIES						
Density	2.329 g.cm ⁻³						
Melting point	1417°C						
Hardness	7 Mohs						
Thermal expansion	$2.3 - 4.7.10^{-6} \text{K}^{-1}$ (as per doping specification)						
Resistivity range	0.001 - 10 000 Ω.cm						
Band gap (at 273 K)	1.106 eV						
Thermal conductivity	147 W.m ⁻¹ .K ⁻¹						
Carrier mobility	$\mu_{e} = 1350 \text{ cm}^{2}.\text{V}^{1}.\text{s}^{-1}$ $\mu_{h} = 480 \text{ cm}^{2}.\text{V}^{1}.\text{s}^{-1}$						
Conductivity type	P-type or N-type						
	C	HEMICAL PROP	ERTIES				
Solubility in water	0.005 g/100 cm³						
Solubility in acids	Soluble						
Solubility in organic solvents	Insoluble						
		OPTICAL PROPE					
Absorption coefficient	0.01 cm ⁻¹ at 5 μm						
Transmission range (thickness 2 mm)			1.2 - 1	5.0 μm			
Refractive index n	3.0 µm	5.0 µm	6.0 µm	7.0 µm	8.0 µm	10.0 µm	
Retractive index n	3.432	3.422	3.420	3.419	3.418	3.417	
		OTHER PROPE	RTIES				
Flat / notch		Semi STD, Single flat, None					
Surface finish	SSD (Single side polished), DSP (Double side polished), ascut, lapped, etched						
Roughness	Ra < 0.5 nm, Ra < 4 nm						

SI WAFERS PRIMARY & SECONDARY FLATS

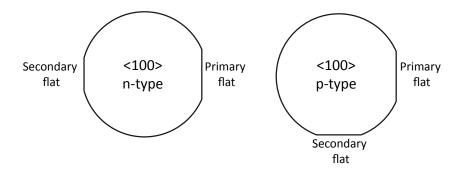
- Primary flat: The flat of longest length located in the circumference of the wafer. The primary flat has a specific crystal orientation relative to the wafer surface; major flat.
- Secondary flat: Indicates the crystal orientation and doping of the wafer. The location of this flat varies.

Flats dimensions

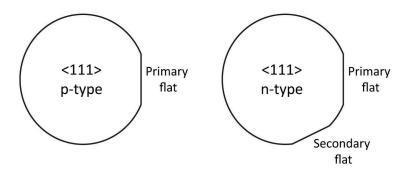
WAFERS DIAMETER	LENGTH OF PRIMARY FLAT	LENGTH OF SECONDARY FLAT		
2"	$15.9\mathrm{mm}\pm1\mathrm{mm}$	$7.9 \text{ mm} \pm 1.5 \text{ mm}$		
3″	22.2 mm ± 2 mm	11.1 mm ± 1.6 mm		
4"	32.5 mm ± 2.5 mm	18 mm ± 2 mm		

Flats locations

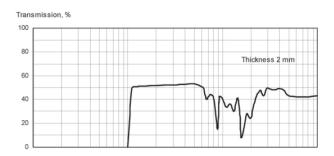
Orientation: <100> flat at 180° for n-type and 90° for p-type



Orientation: <111> flat at 45° for n-type and no secondary for p-type



TRANSMISSION SPECTRUM (high resistivity Si)



RECOMMENDED APPLICATIONS

Wafer Resistivity (Ω .cm)	< 0.05	1-5	6 - 12	> 30
Application	Epitaxial substrate	Solar cell	IC, OE devices or sensors	Special device or component

SERVICES ON SILICON WAFERS

THERMAL OXIDATION AND NITRURATION

We offer a service of thermal oxidation (by dry or wet way) on our wafers. The oxidation thickness can be from 50 nm to 5 μ m. The oxidation on one side is also possible.

We also offer a service of nitriding $\rm Si_3N_4$ (classical at 800°C or low stress at 835°C) on our wafers.

Thickness: from 50 nm to 5 µm.

Thermal nitriding on Si wafer

VACUUM COATINGS ON WAFER

We make special vacuum coatings on wafers (for example: precoating of Chromium or Titanium before a thin film of Gold, or any other E-beam evaporated or sputtered material).

DICING OF WAFERS

We offer the dicing of the wafers in square or rectangular parts.

For examples:

- 10 mm x 10 mm
- 5 mm x 5 mm
- 5 mm x 10 mm,...

SINGLE WAFER CONTAINER

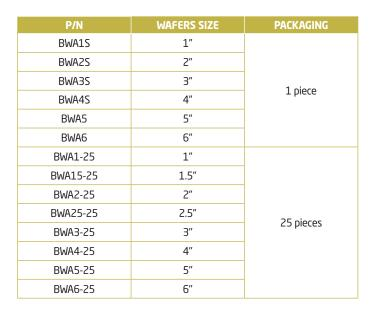
Single Silicon wafer carrier, or for other delicate flat substrates, from 1" to 6".

Material: natural PP Color: Transparent

Packaging:

- 1 piece
- per 25 clean room bagged.

Contact us for your specific needs







neyco

30 avenue de la Paix 92170 Vanves - France Tel: +33(0)1 41 90 50 50 Fax: +33(0)1 41 90 50 51

www.neyco.fr





Materials J 2018-1

